Overview of MDPCP Participants as Q3 2020

| Organization Type | Total # Participating |
|-------------------|-----------------------|
| Practices | 475 |
| CTOs | 24 |

| Practice Type | Total # Participating |
|---------------------------|-----------------------|
| Track 1 | 353 |
| Track 2 | 122 |
| | |
| Affiliated with a CTO | 365 |
| Not Affiliated with a CTO | 110 |



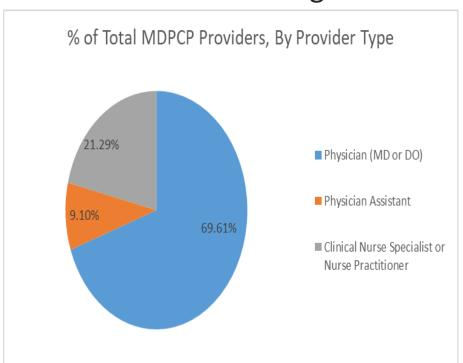
Overview of MDPCP Participants as of as of Q3 2020

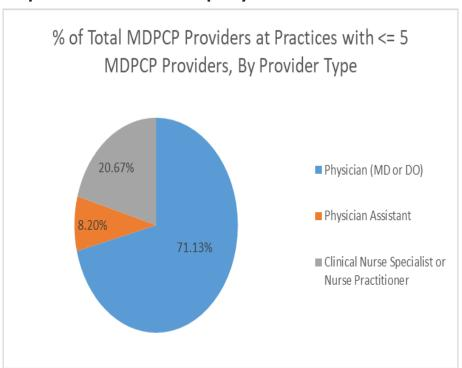
| Organization Type | # of Beneficiaries | % of Overall Beneficiaries |
|--|--------------------|----------------------------|
| All Practices | 350,453 | 100.00% |
| Practices with CTOs | 268,679 | 76.67% |
| Practices with Hospital- Based CTOs | 228,642 | 65.24% |
| Dual Eligibles | 45,682 | 13.04% |



Overview of MDPCP Providers as of March 2020

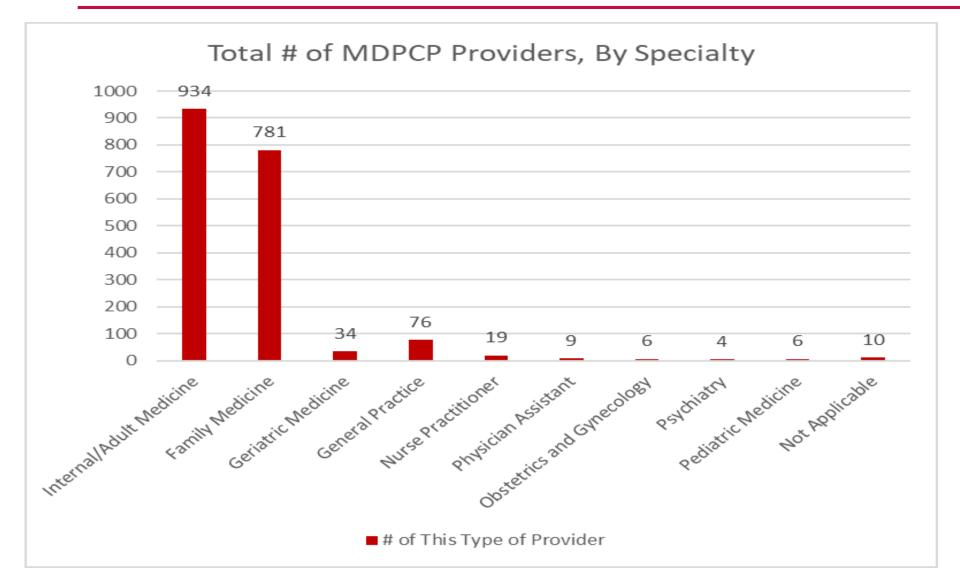
- > 1,879 MDPCP providers, as of 3/1/2020
- > An overwhelming % of MDPCP providers are physicians



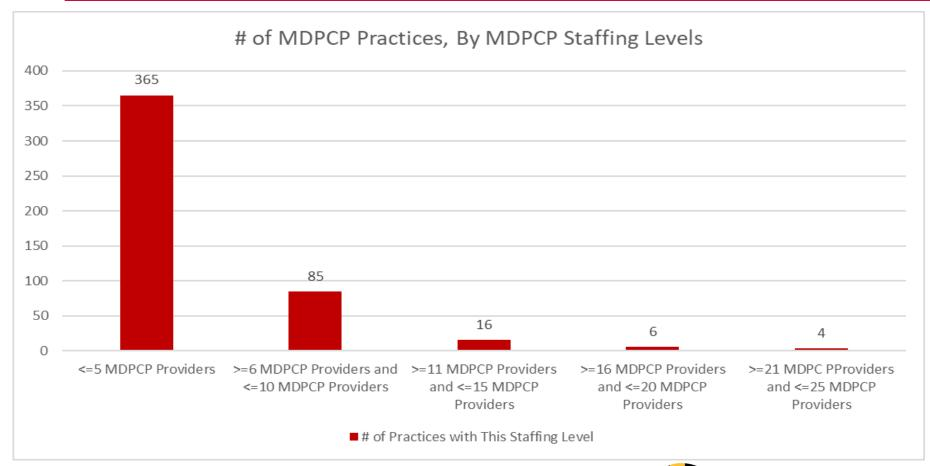




Overview of MDPCP Providers as of Q2 2020



Overview of MDPCP Providers as of Q2 2020



76.68% of all practices had five or fewer providers Median # of providers at practices = 3.0



Overview of MDPCP Providers With Five or Fewer Providers, as of Q2 2020

